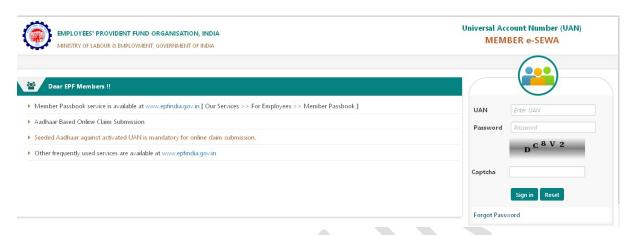
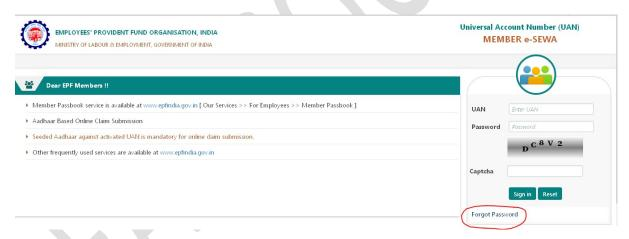
How to change the mobile number in UAN

Step: 1 Click on below link or paste it in browser then below page will open

https://unifiedportal-mem.epfindia.gov.in/memberinterface/



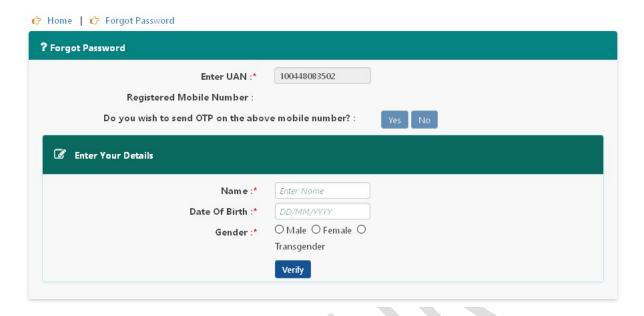
Step 2: Click on forgot Password link



Step 3: Below dialog box will open Enter UAN & Captcha:



Step 4: For Change mobile number click "**No"** and submit after that enter your detail in * filed and click on "**Verify**"



Step 5: Select option "AADHAR" or "PAN" and enter document number then click on "Verify"



Step 6: Enter New Mobile number and click on "Get OTP"



Note: Your UAN is mentioned on your Payslip.

If you face any issue while doing Mobile No. change request then call us on 08700703947.